

Socio-economic benefits of renewables: Job creation

Presenter:

Michael Renner, Knowledge Policy and Finance Centre, IRENA

TUESDAY, 24 NOVEMBER 2020 • 10:00-10:30 CET





SPEAKER



Michael Renner
Knowledge Policy and
Finance Centre
IRENA



IRENA insights WEBINAR SERIES



The **slides** and a recording at https://irena.org/events/2020/Jun/IRENA-Insights & in the handouts section



You are all currently **muted** and will remain so throughout the webinar



If you have **Questions** to the speaker please use the **Q&A**



IRENA insights WEBINAR SERIES



Use the **Chat** feature to introduce yourself and talk to other attendees



Tell us how we did in the **survey** to help us improve



If you encounter any technical issues, please connect via **phone** or contact the **Help Desk**: 888.259.3826 or https://support.goto.com/webinar



IRENA's Work on the Socio-economics of Renewables







Inside the report





Gender Aspects

Beyond the Numbers: Job Quality

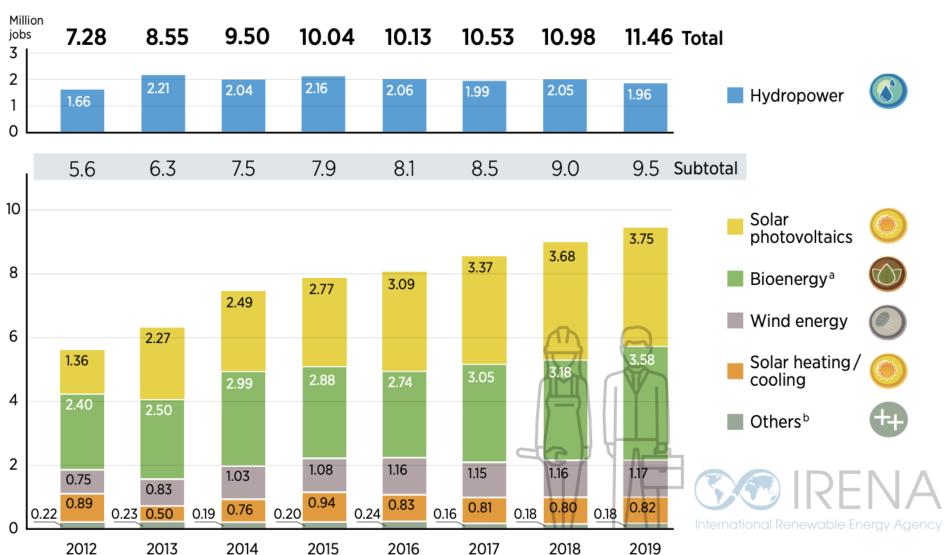
In Focus: Education and Training


COVID-19 and the Way Forward



Growth of Renewable Energy Jobs, 2012-19





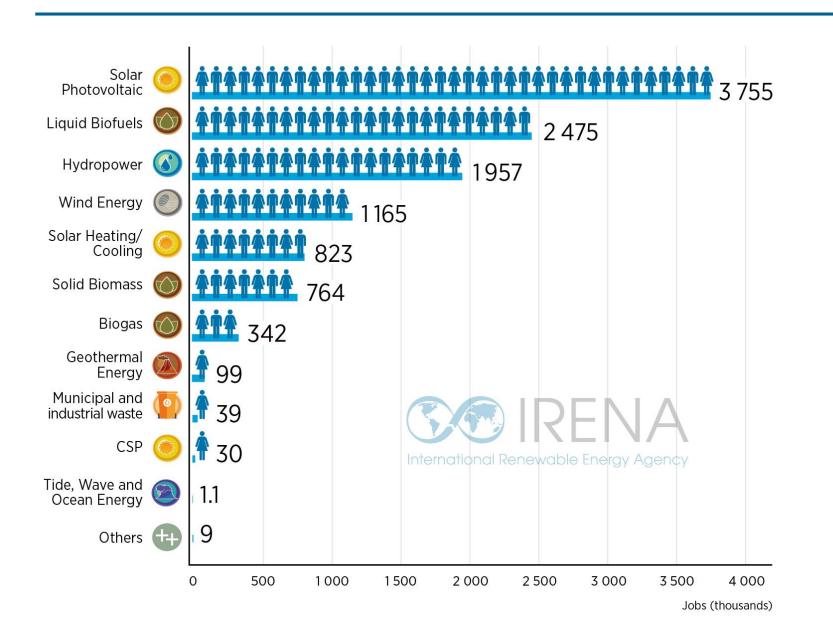







Jobs in Renewable Energy, by Technology





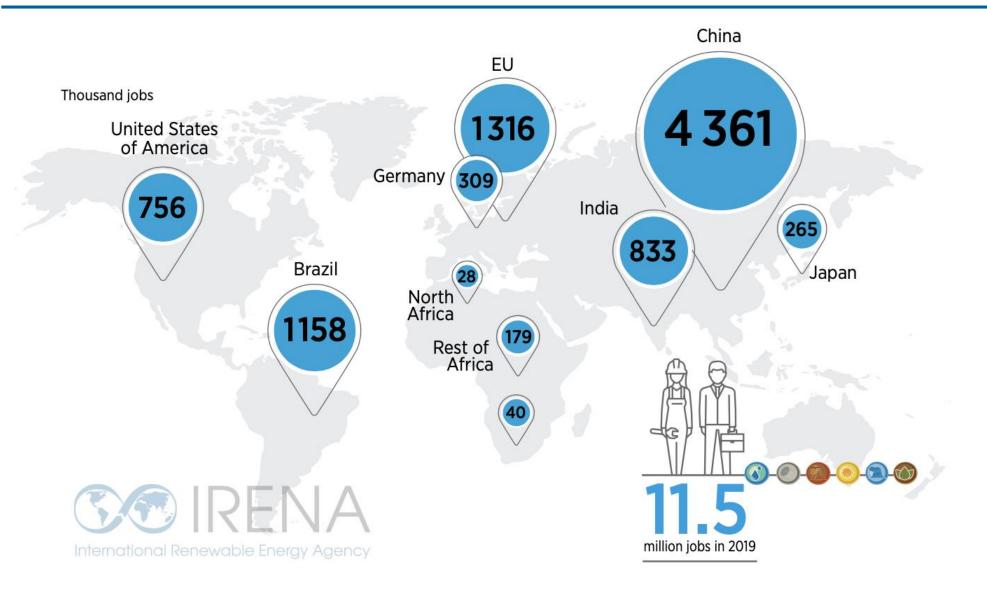







Jobs in Renewable Energy, by Region/Country



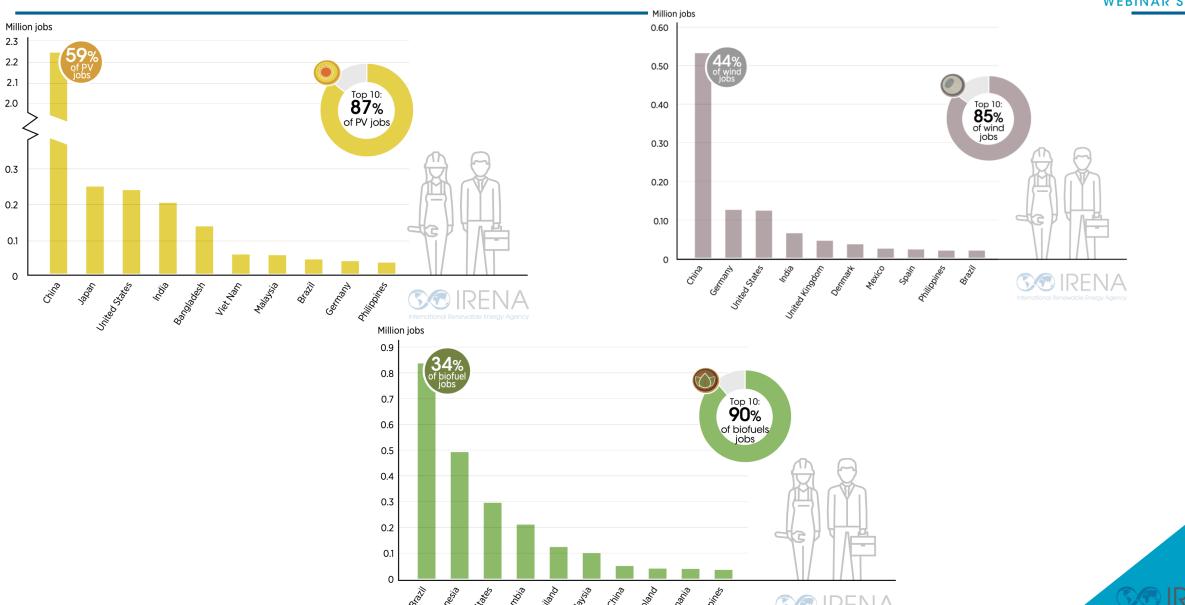






Jobs: Top 10 Countries in PV, Wind and Biofuels

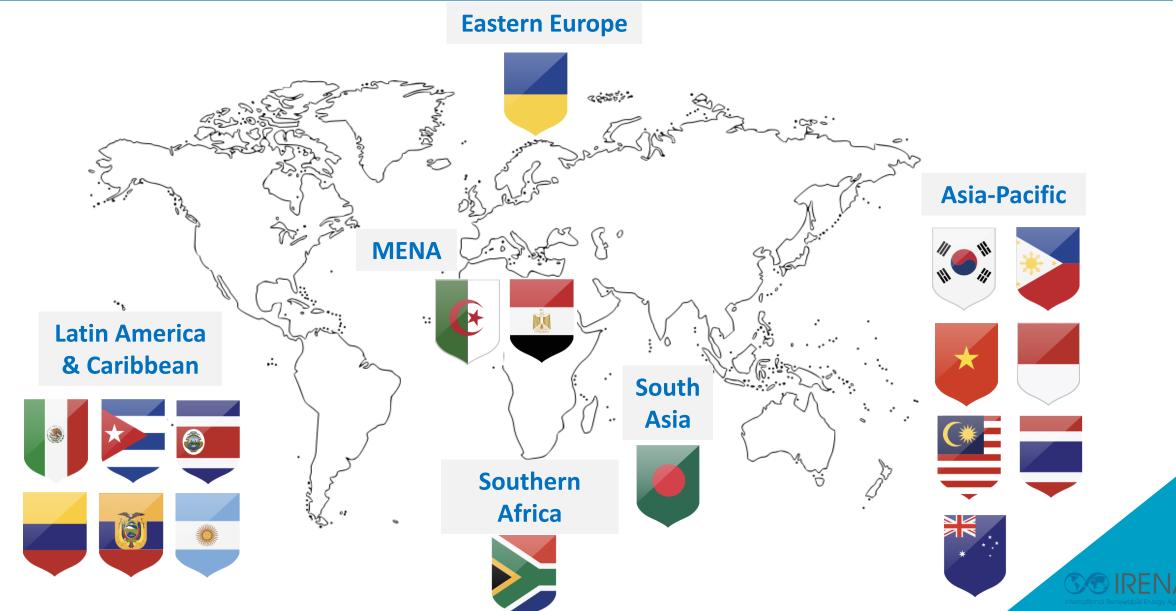






Jobs in Renewable Energy, other Countries





Factors influencing Renewable Energy Employment



Technological advances & falling costs

▶ lower costs => more deployment for same \$

Deployment: New installations

▶ jobs in project dev.; manufacturing; sales; construction & installation

Deployment: Cumulative installations

▶ jobs in operations & maintenance

Policy ambition: Deployment & integration

- ► FITs; auctions; fiscal;
- **▶** targets & mandates

Changes in labour intensities

- ▶ automation; AI;
- **▶** economies of scale
 - **▶** learning effects

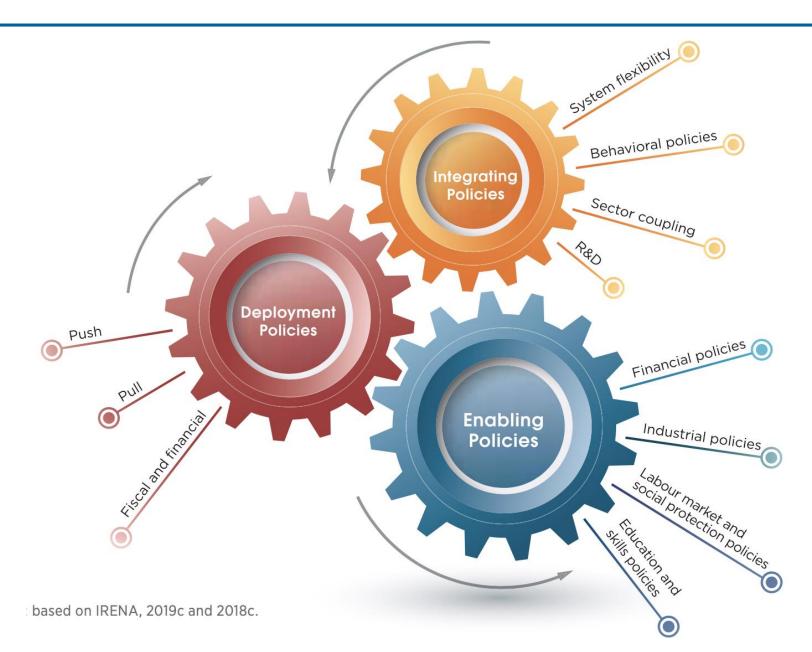
Supply chains / trade dependencies

- **▶** geographic footprints
- **▶** localisation efforts



Energy transition: Policy Framework







Energy transition: Structural challenges and policies





Structural realities

Just transition policies

Socio-economic footprint of the energy transition



Fossil fuel dependence

Supply chain limits

Trade and technology dependence

Spatial, temporal, sectoral, occupational





Education

and skills

GDP

Employment

Human welfare



Integrating


policies

Job misalignments



Outlook for Renewable Energy Jobs: 2030 and 2050





2030: 29.5 million RE jobs

Plus:

Energy Efficiency - 29.2 million

Energy flexibility - 12.1 million

2019: 11.5 million RE jobs

Plus:

Energy Efficiency - 9.5 million

Energy flexibility - 7.4 million

2050: 42 million RE jobs

Plus:

Energy Efficiency - 21.3 million

Energy flexibility - 14.5 million



IRENA insights WEBINAR SERIES



Q & A 10 min





NEXT WEBINAR

☐ "Scenarios for the Energy Transition: Global experience and best practices"

1 December 2020 • 15:00 – 15:30 CET

For more information and to register: https://irena.org/events/2020/Jun/IRENA-Insights





THANK YOU FOR JOINING US!

SEE YOU IN OUR NEXT WEBINARS www.irena.org/events/2020/Jun/IRENA-Insights

