

CHALLENGES AND OPPORTUNITIES

World Future Energy Summit 2017
IRENA "Letting in the Light" Session
Abu Dhabi, 16 January 2017

Andreas Wade (IEA-PVPS Task 12), Stephanie Weckend (IRENA), Garvin Heath (IEA-PVPS)

Contributors

Dr. Karsten Wambach (bifa Umweltinstitut), Tabaré A. Currás (WWF), Knut Sander (ökopol)

IEA-PVPS Task 12: Zhang Jia, Keiichi Komoto, Dr. Parikhit Sinha IRENA: Henning Wuester, Rabia Ferroukhi, Nicolas Fichaux, Asiyah Al Ali, Deger Saygin, Salvatore Vinci, Nicholas Wagner







- Growing PV panel waste represents a new environmental challenge, but also unprecedented opportunities to create and pursue new economic avenues.
- This report presents global projections for future PV panel waste volumes to 2050 in two scenarios.
- Policy action, R&D and supporting analyses are needed to address the challenges ahead; enabling frameworks can be adapted to the needs and circumstances of each region or country.
- End-of-life management could become a significant component of the PV value chain and can spawn new industries, supporting considerable economic value creation.







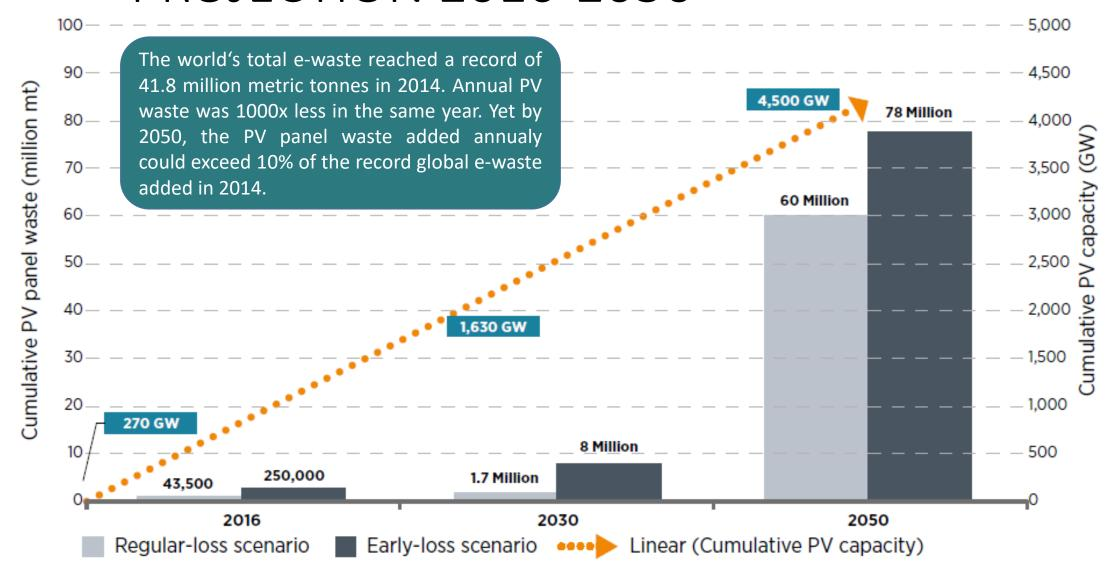
Lessons can be learned from the experience of the European Union in developing its regulatory framework to help other countries move up the learning curve faster and adapt locally-appropriate approaches.

Considerable technological and operational knowledge about PV panel end-of-life management already exists in many countries. This can guide the development of effective waste management solutions, helping to address the projected large increase in PV panel waste.



GLOBAL PV PANEL WASTE PROJECTION 2016-2050

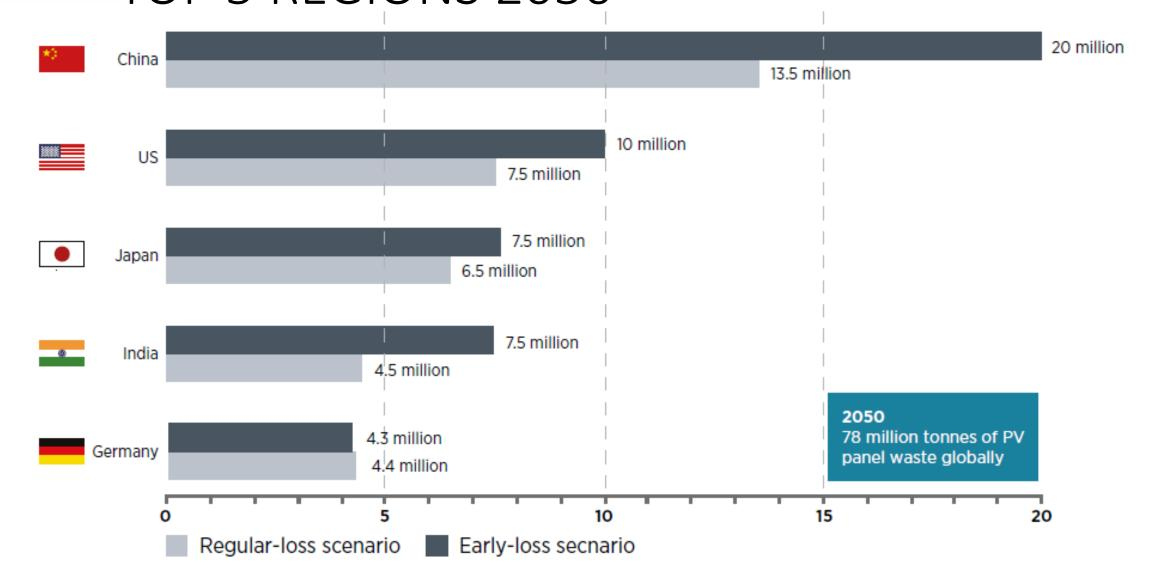






CUMULATIVE PV WASTE: TOP 5 REGIONS 2050







POTENTIAL VALUE CREATION



Cumulative PV capacity: 1,600 GW

Life cycle:

Enough raw material recovered to produce 60 million new panels (equivalent to 18 GW)

2030

Cumulative PV panel waste:

1.7 - 8 million tonnes

Cumulative Value Creation:

raw material recovery

New Industries

and employment

Cumulative PV capacity: 4,500 GW

Life cycle:

recovered to produce 2 billion new panels (equivalent to 630 GW)

2050

Cumulative PV panel waste:

60 - 78 million tonnes

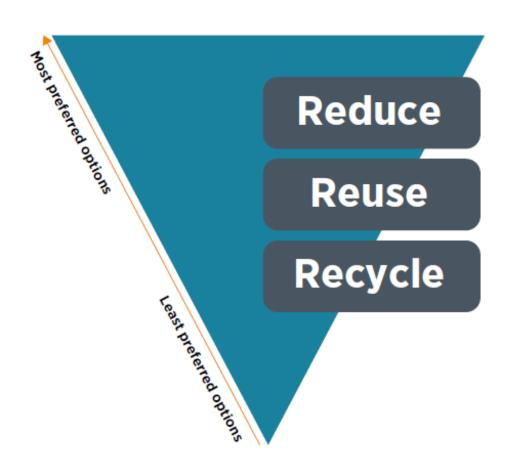
Cumulative Value Creation:

USD 15 billion alone for raw material recovery New Industries and employment









As R&D and technological advances continue with a maturing industry, the composition of PV panels is expected to require less raw materials.

Rapid global PV growth is expected to generate a robust secondary market for panel components and materials.

As current PV installations reach the final decommissioning stage, recycling and material recovery will be preferable to panel disposal.





SOLAR PV PANEL WASTE PROJECTIONS



Global solar PV panel PV panel waste PV growth waste model projections





- a: Conversion of capacity (GW) to PV panel mass (mt)
- b: Estimation of PV panel losses (probability of failures during life cycle)

Early loss scenario modeling

Step 2

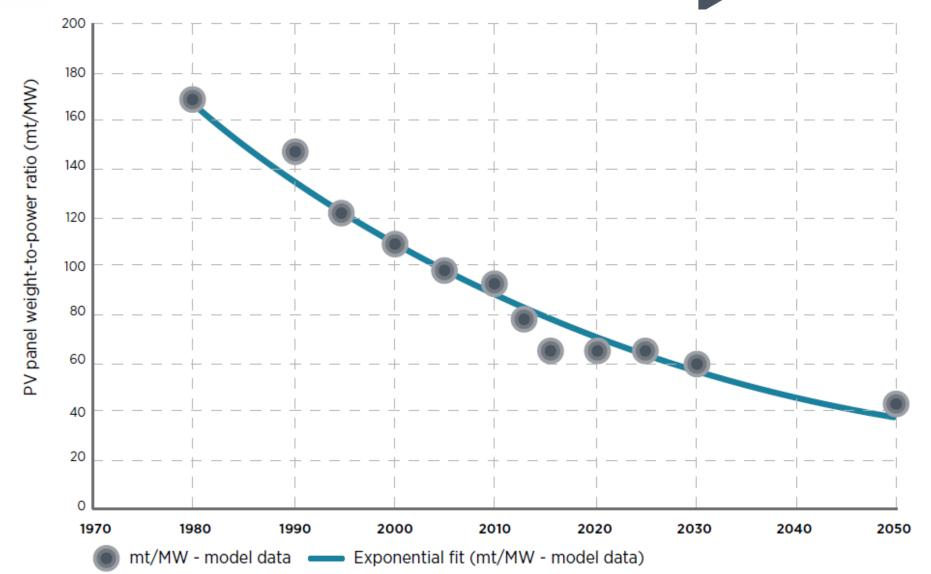
Regular-loss scenario modeling



Global solar PV growth PV panel waste model

PV panel waste projections





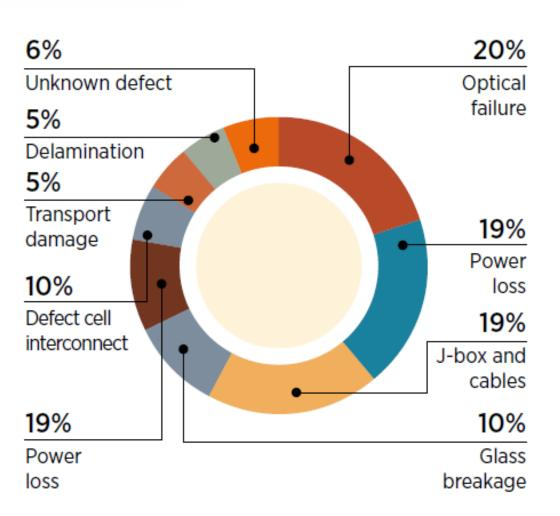


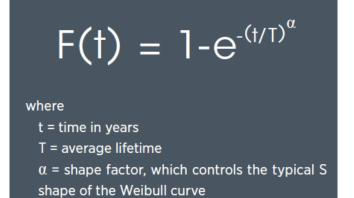
Global solar PV growth

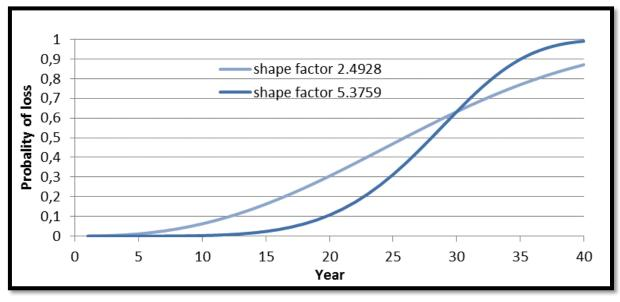
PV panel waste model

PV panel waste projections









Probability Loss functions (Weibull curves) for PV panels



Global solar PV growth PV panel waste model

PV panel waste projections



Model

Regular-loss scenario input assumptions

- · 30-year average panel lifetime
- 99.99% probability of loss after 40 years
- extraction of Weibull model parameters from literature data (see Table 5)

Early-loss scenario input assumptions

- 30-year average panel lifetime
- 99.99% probability of loss after 40 years
- inclusion of supporting points for calculating nonlinear regression:
 - installation/transport damages: 0.5%
 - within first 2 years: 0.5%
 - after 10 years: 2%
 - after 15 years: 4%
- calculation of Weibull parameters (see Table 5)

Data input and references

- The 30-year average panel lifetime assumption was taken from literature (Frischknecht et al., 2016).
- A 99.99% probability of loss was assumed as an approximation to 100% for numerical reasons using the Weibull function. The 40-year technical lifetime assumption is based on depreciation times and durability data from the construction industry (Greenspec, 2016).
- The early-loss input assumptions were derived from different literature sources (IEA-PVPS, 2014a; Padlewski, 2014; Vodermeyer, 2013; DeGraaff, 2011).







The scenarios portrayed here **should be considered order of magnitude estimates** and directional rather than highly accurate or precise, owing to the simple assumptions and lack of statistical data.

Uncertainty I:

Available data on PV panel failure modes and mechanisms

Uncertainty II:

Time lag between failure and end-of-life phase

Uncertainty III:

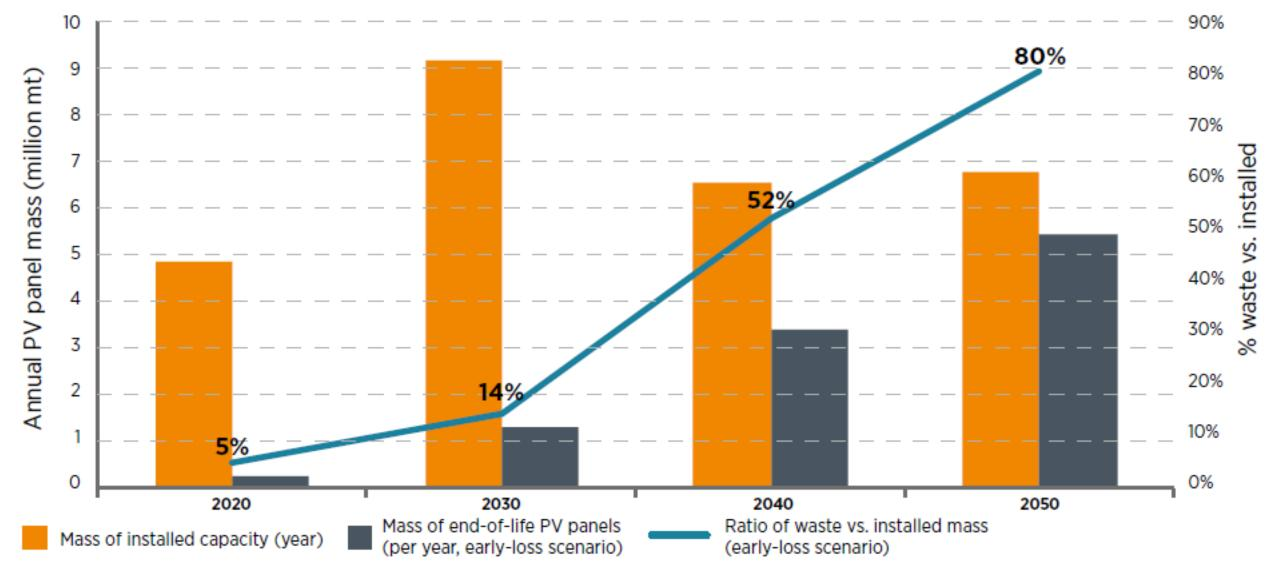
Probability of PV panel losses assumes state-of-the-art today and no learning curve

This study developed two scenarios – regular-loss and early-loss – to account for the above uncertainties. To refine estimates in the future, monitoring and reporting should yield better statistical data to strenghten waste stream forecasts.



THE RESULTS — EARLY-LOSS SCENARIO

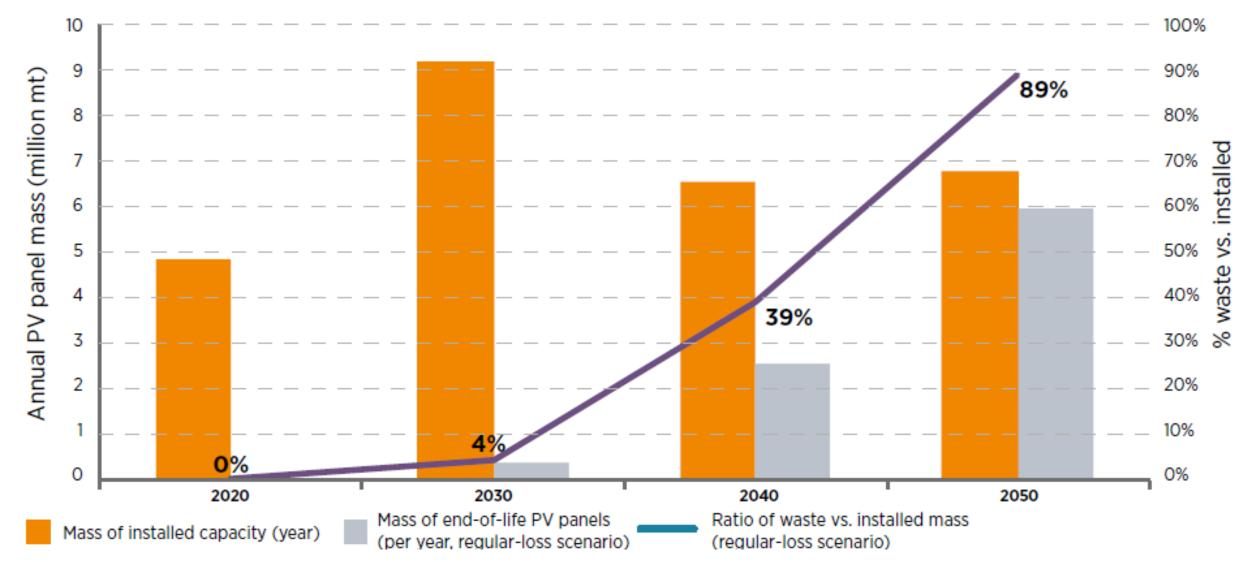






THE RESULTS — REGULAR-LOSS SCENARIO









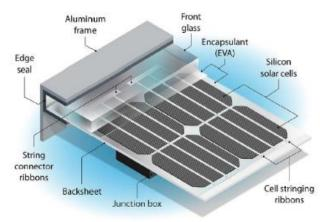
PV PANEL COMPOSITION AND WASTE CLASSIFICATION



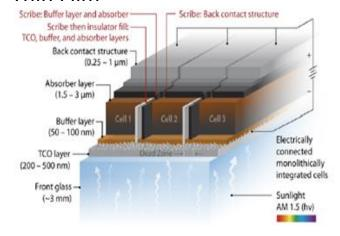
PANEL COMPOSITION & TECHNOLOGY TRENDS

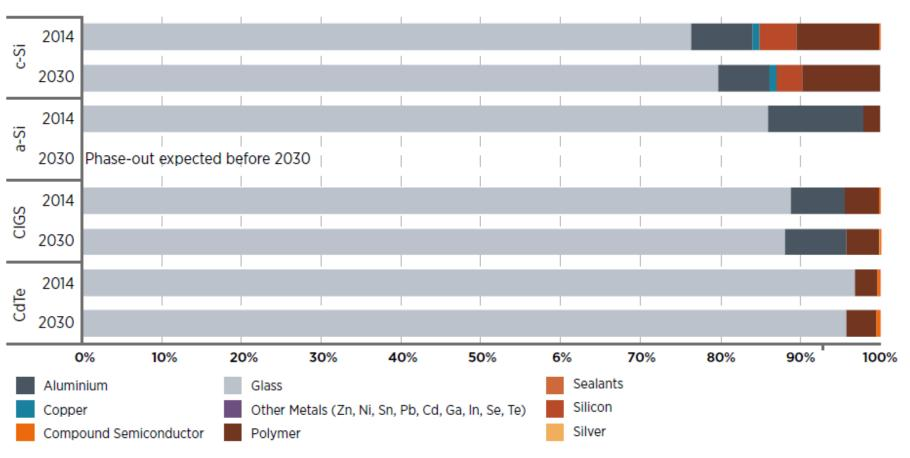






Thin Film

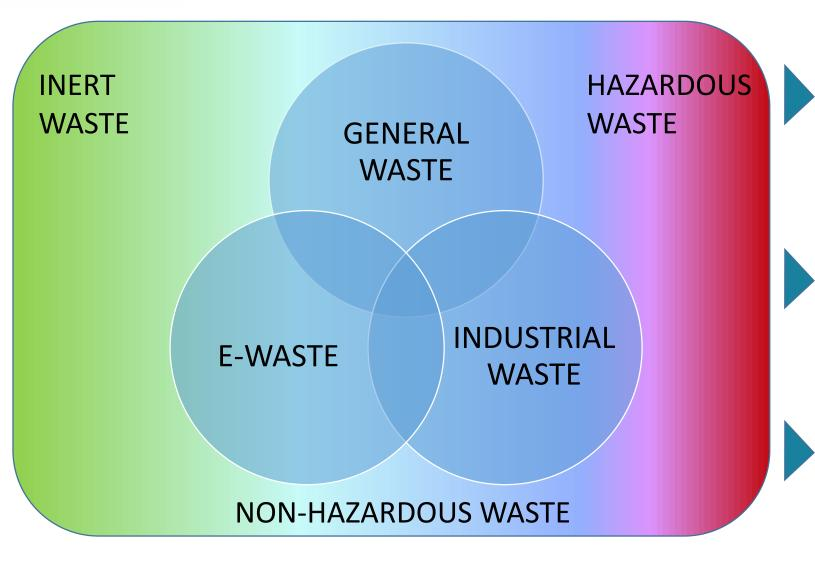






WASTE CLASSIFICATION





All PV Panel technologies contain trace amounts of hazardous materials such as lead, tin, zinc, cadmium, selenium, indium, gallium and others.

Depending on the jurisdiction, different waste characterization tests and methods can lead to different classifications of PV panel waste.

Typically, standardized leaching tests and material concentration limits determine the classification and minimum requirements for treatment and disposal.



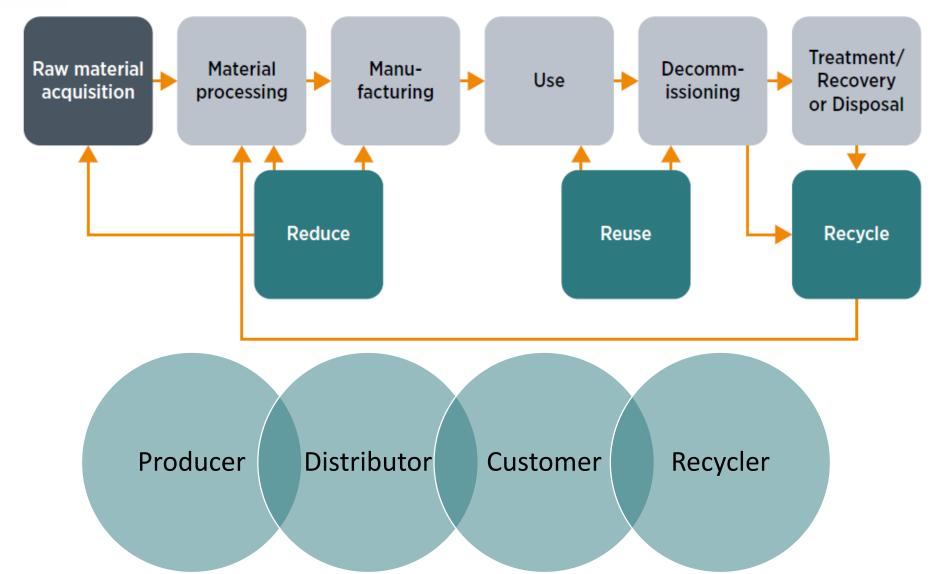


PV PANEL WASTE MANAGEMENT OPTIONS





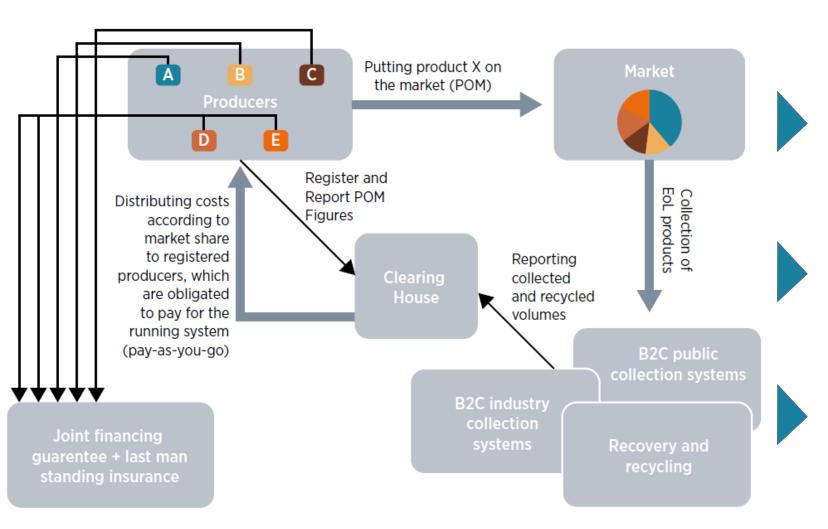
LIFE CYCLE & STAKEHOLDERS





MANAGEMENT SYSTEMS





There are a variety of options for endof-life management structures and financial responsibility: Extended Producer Responsibility, Polluter-Pays-Principle, Public-Private-Partnerships, B2B & B2C solutions.

Physical and financial management systems

Minimum Requirements & High Value Recycling



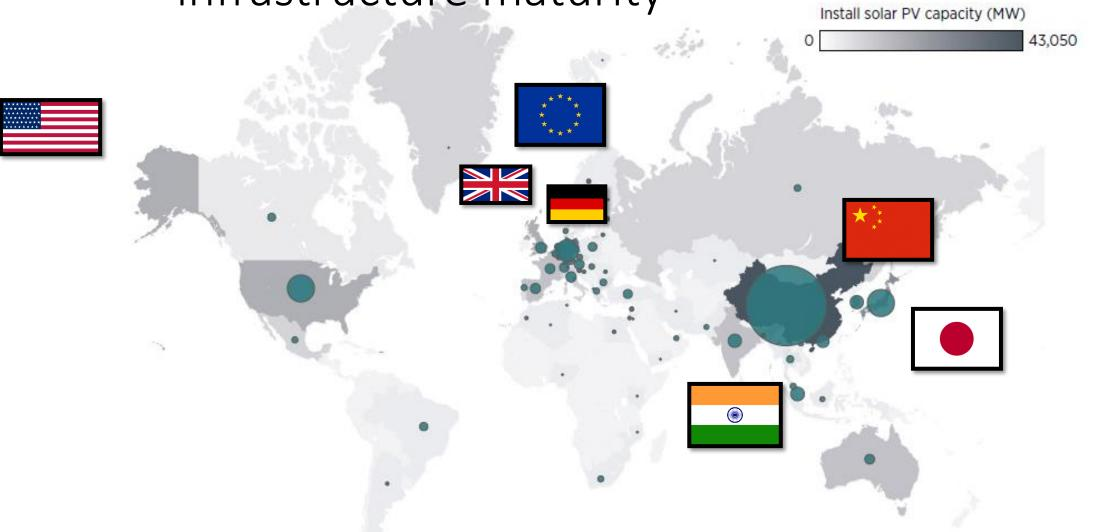


CASE STUDIES



CASE STUDIES span range of market and recycling infrastructure maturity



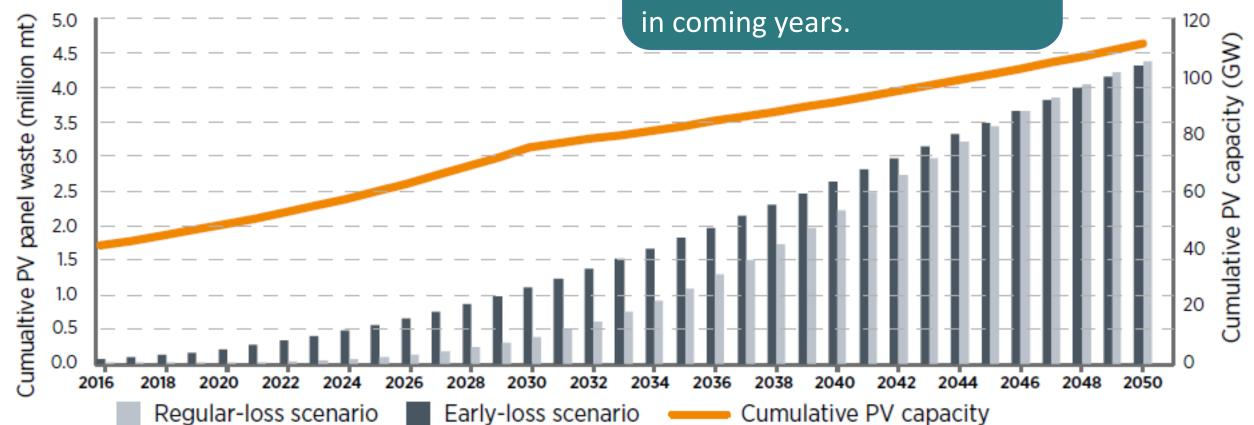




GERMANY – a mature market



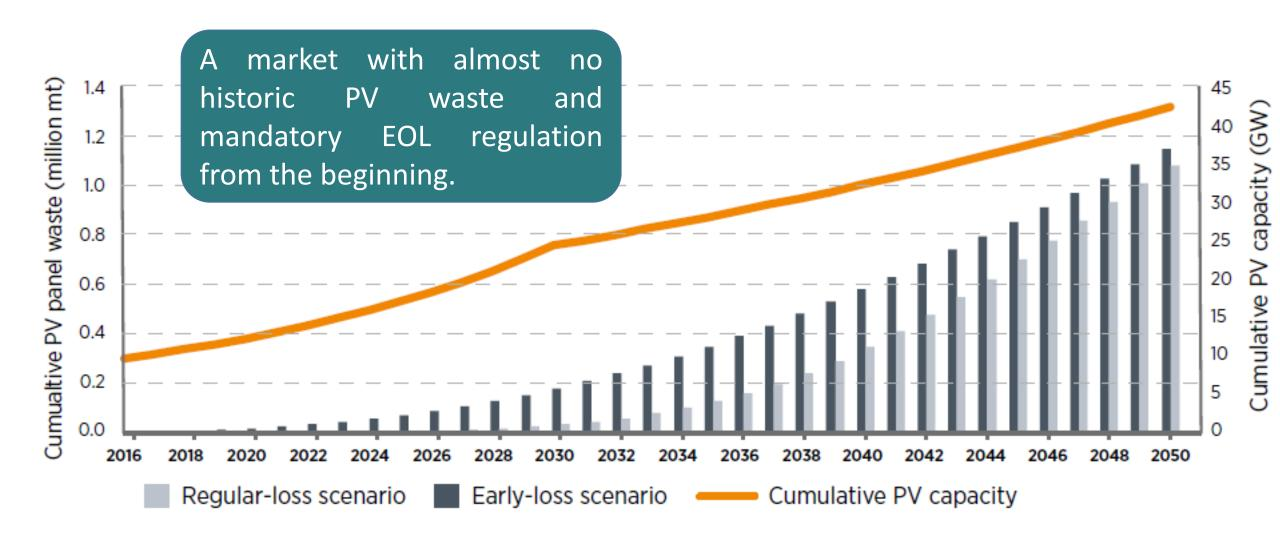
Germany will clearly be one of the first and largest markets for PV recycling technologies in coming years.





UNITED KINGDOM – a young market

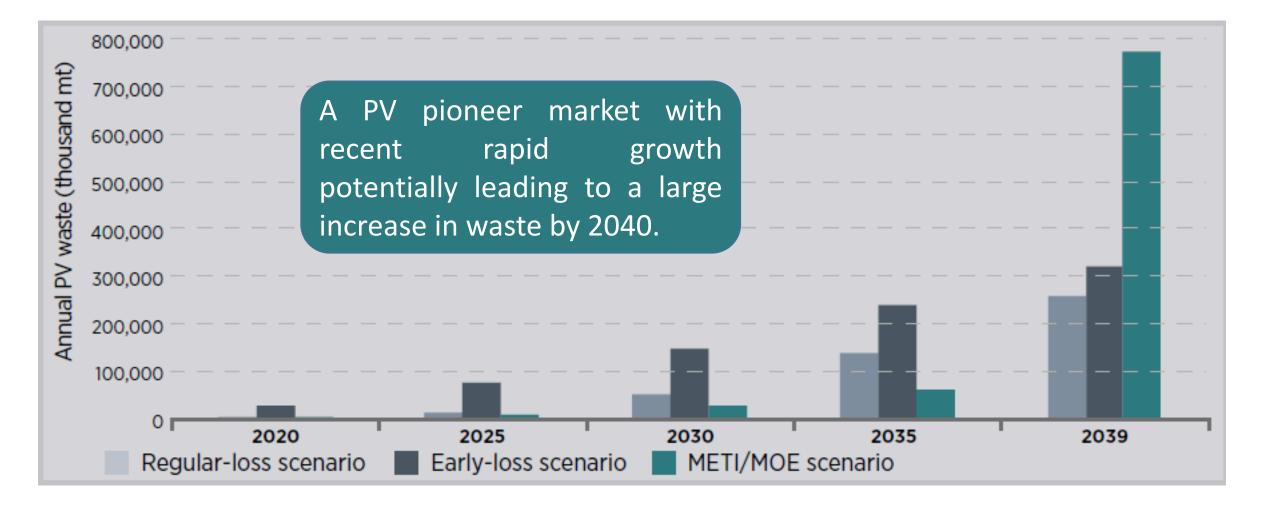






JAPAN – advanced market without PV specific waste regulations

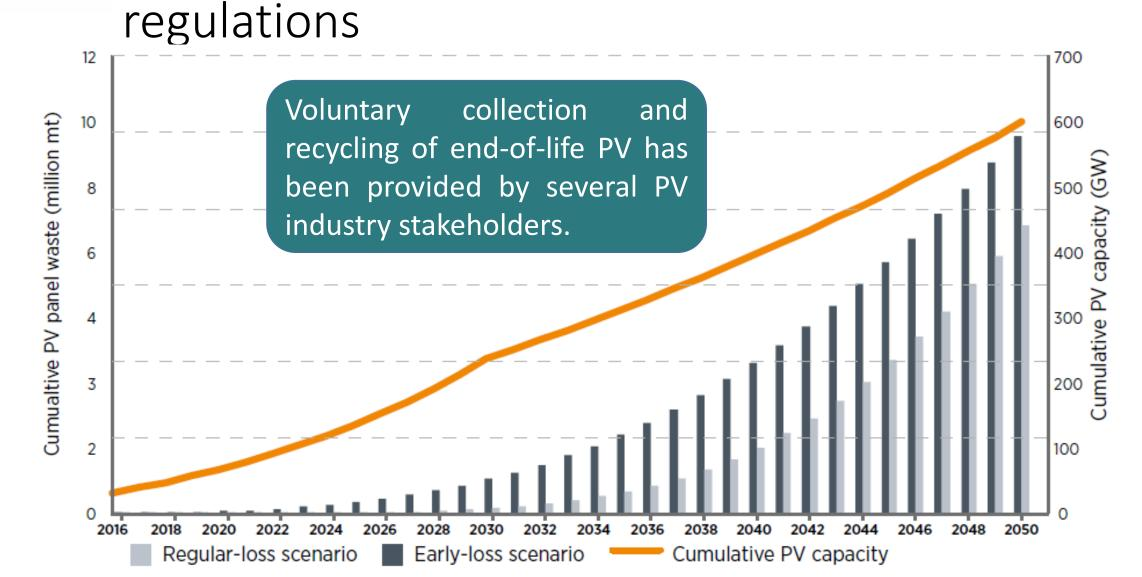






USA – established growing market without PV specific waste

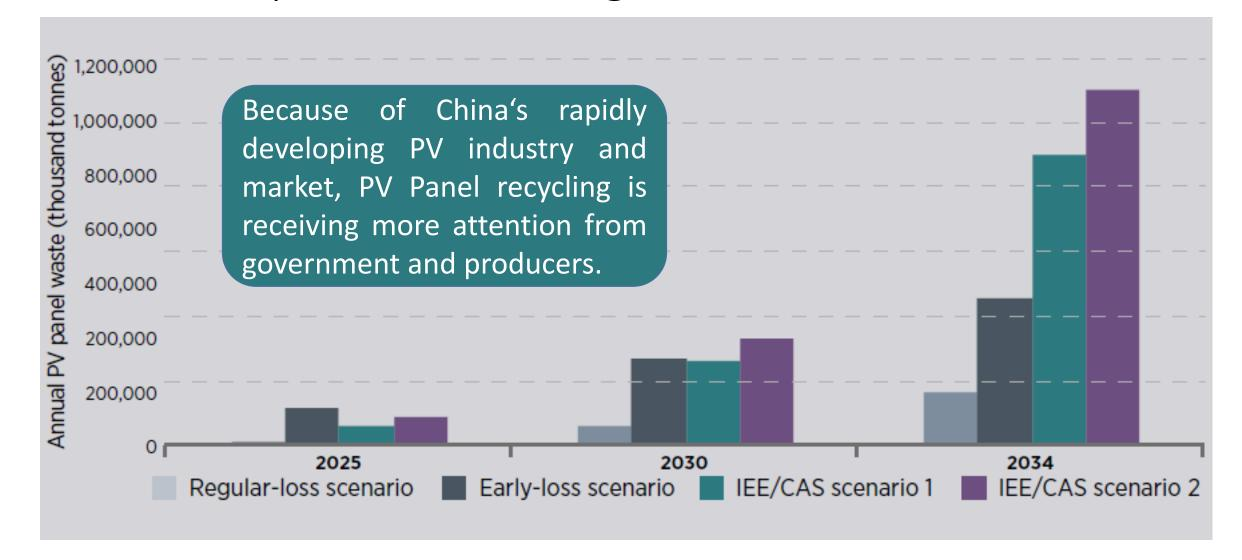






CHINA – leading market without PV-specific waste regulations

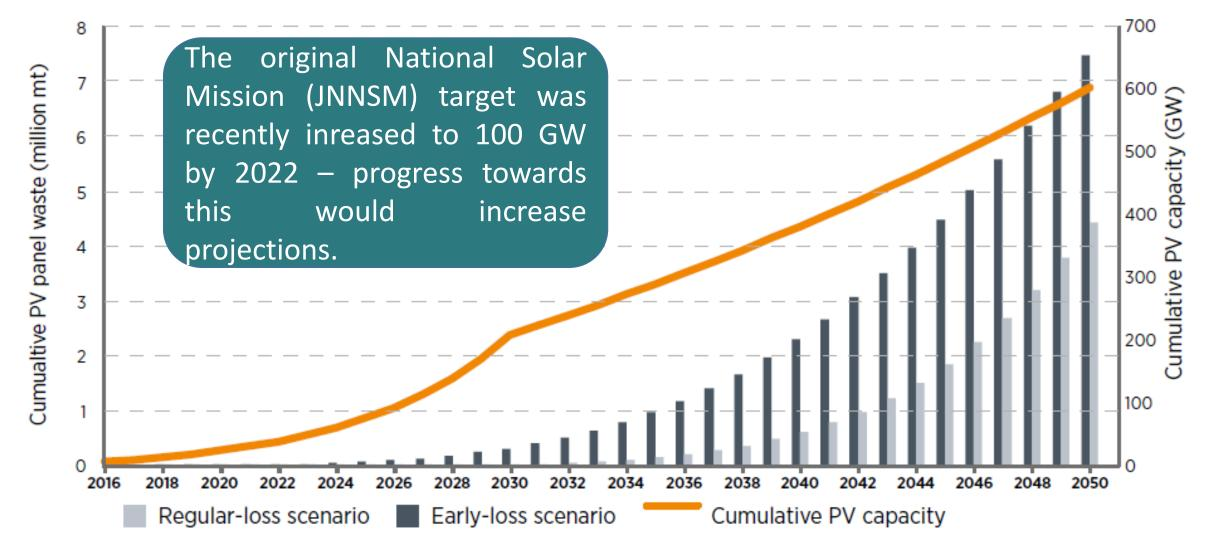
















VALUE CREATION FROM END-OF-LIFE PV PANELS



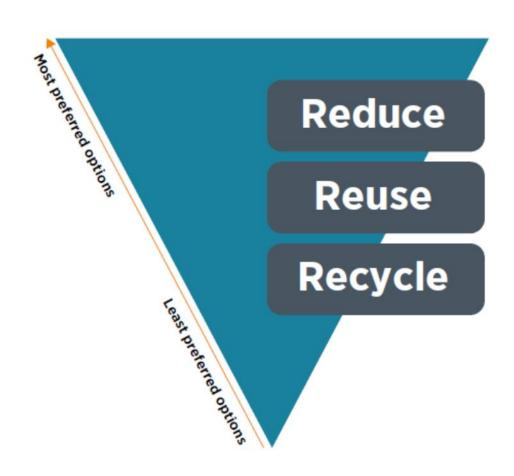




PV R&D has set priority topics for material use reduction or substitution for different components commonly used in today's PV Panels

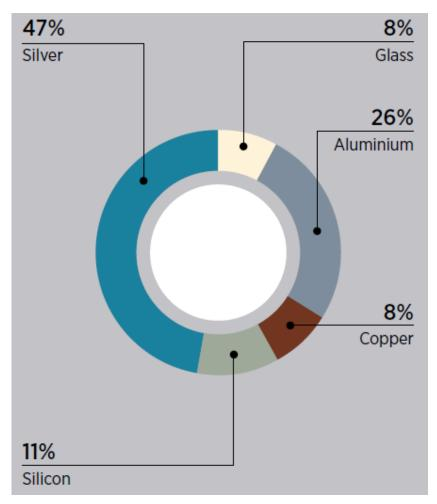
Recycling processes for thin-film and crystalline silicon PV panels have been developed and to some extent implemented on industrial scale, but more development is needed

Significant recovery potential for different material streams can be realized through high-value recycling

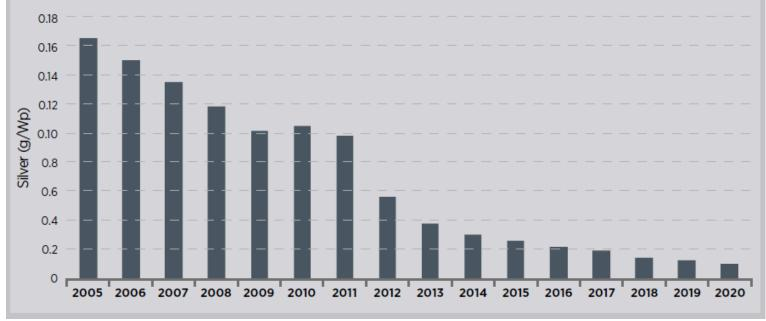








From a value standpoint, silver is by far the most expensive component per unit of mass of a c-Si panel – consuming today about 15% (incl. losses) of the global silver production. Reduction of this a clear technology target.



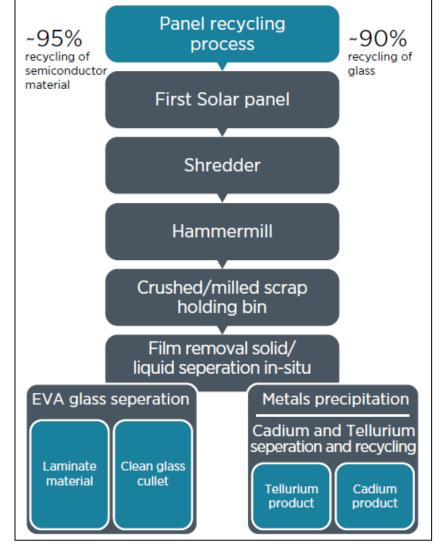
Relative material value of a c-Si Panel

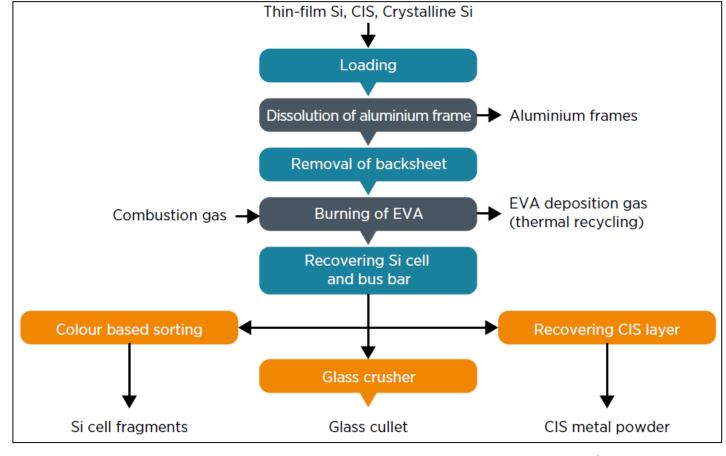
Historic and expected silver consumption per Wp



RECYCLE — example processes for CdTe and C-Si







Recycling Scheme proposed by NEDO/FAIS in Japan

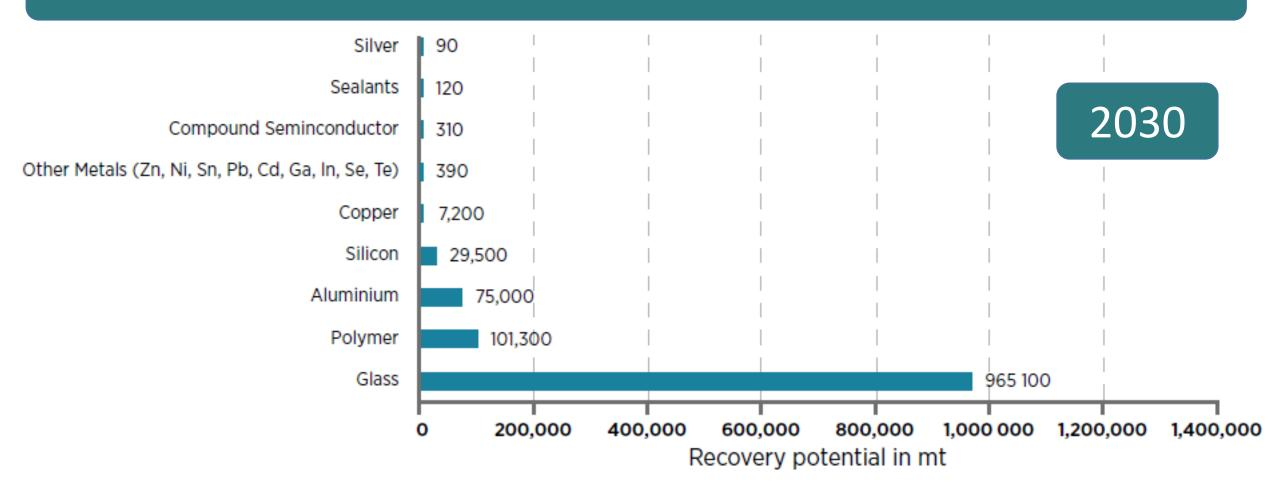
First Solar Recycling Process



MATERIALS RECOVERY



Cumulative technical potential for end-of-life material recovery under regular-loss scenario.





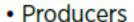
EXTENDING THE VALUE CHAIN



R&D Organisations

- Public and private institutions
- Producers

Repair/Re-use services industry



- Independent services partners
- Producer-dependent contract and service partners (e.g. installation and construction companies
- Waste collectors and companies
- Pre-treatment companies

Recycling treatment industry

- Public waste utilities and regulators
- Waste management companies
- Pre-treatment companies
- Producers





CONCLUSIONS: THE WAY FORWARD





CONCLUSIONS

- Enabling frameworks will play a central role in supporting sustainable end-of-life practices for PV public sector institutions and the private sector should cooperate early to establish these.
- A system-level approach to PV end-of-life management can enhance the integration of different stakeholders, including PV suppliers and consumers alike, as well as the waste sector
- R&D, education and training, and supporting data and analyses are all needed to support PV end-of-life management
- Stimulating investment and innovative financing schemes for PV endof-life management is necessary to overcome financing barriers and ensure the support of all stakeholders.